PewResearchCenter

TTIP, Trade and Investment: American, European Views

Bruce Stokes

Director, Global Economic Attitudes

May 6, 2015

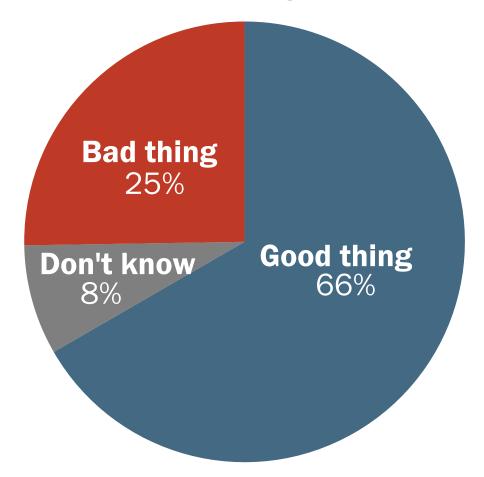
Pew Research Center

- Established 1996
- Funded by the Pew Charitable Trusts
- Non-profit, non-partisan "fact tank" in Washington
- Survey topics: U.S. domestic politics and economic conditions, values, U.S. image abroad, religious beliefs and practices, global views toward major powers, terrorism, democracy, country conditions, economy
- Since 2002, Pew Research has surveyed in 85 countries
- www.pewresearch.org

GENERAL AMERICAN VIEWS ON TRADE

Global Economic Engagement Seen as Positive

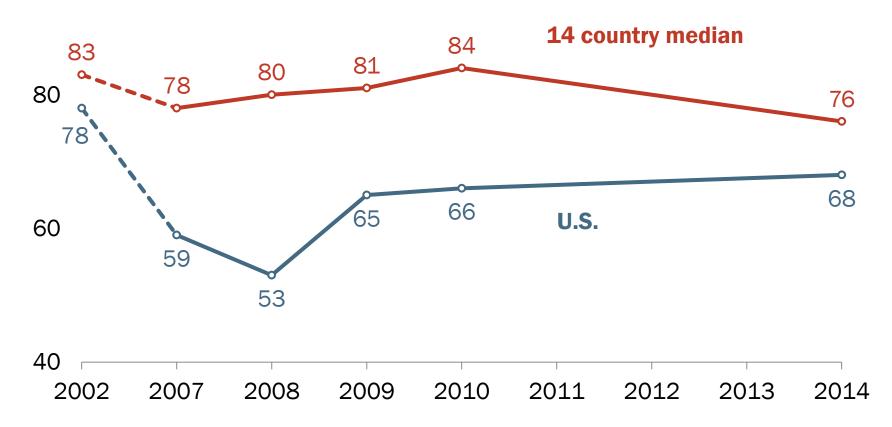
Greater U.S. involvement in the global economy is a ...



Source: America's Place in the World 2013, October 30-November 6, 2013.

Americans Less Convinced Than Others Trade Is Good

Growing trade and business ties with other countries are a good thing



Note: 14 country median based on countries surveyed in 2002, 2007-2010 and 2014. U.S. not included in median. Source: Spring 2014 Global Attitudes survey, March 17 – May 16, 2014.

100%

Americans Say More Trade with Most Countries is Good

Increased trade with __ would be a good thing

	Americans
	%
Germany	79
Japan	74
European Union	72
Brazil	64
China	51
Russia	47

Older, Less Educated, Low Income, Female Americans Particularly Wary

Americans who think

		AIII	Americans who unitk		Foreign companies	Foreign firms building new	
	Trade is bad	Trade decreases wages	Trade destroys jobs	Trade increases prices	buying U.S.		
	%	%	%	%	%	%	
Men	28	43	46	28	66	20	
Women	27	48	55	35	67	26	
18-29	21	43	43	35	64	19	
30-49	30	44	50	34	64	22	
50+	29	48	55	28	72	26	
No college degree	30	42	54	37	64	30	
College degree	26	48	48	28	69	19	
Low income	29	46	54	38	62	28	
High income	25	45	47	24	72	17	

www.pewresearch.org

Source: Spring 2014 Global Attitudes survey, April 22 – May 11, 2014.

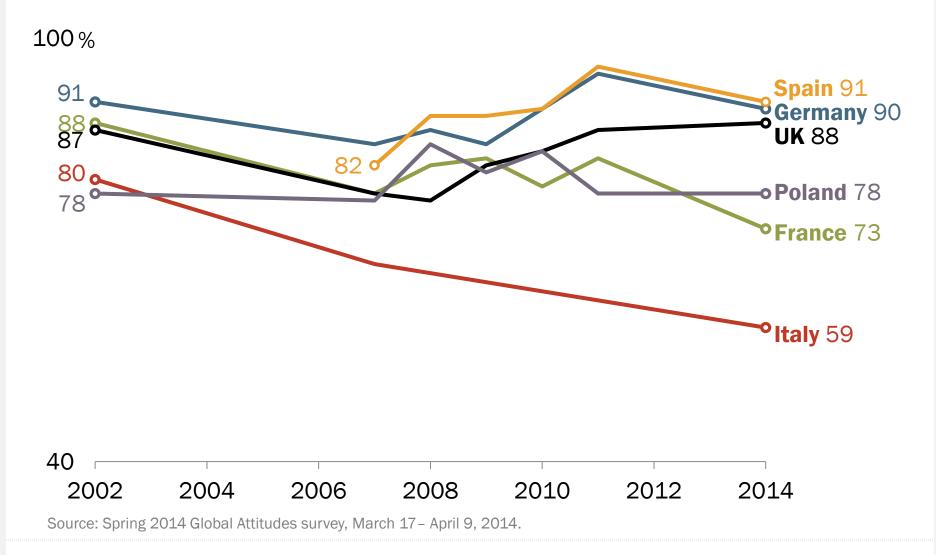
But Not Much Partisan Divide in U.S. on Trade and Investment

	Trade is bad	Trade decreases wages	Trade destroysi jobs	Trade ncreases prices	Foreign companies buying U.S. companies is bad	Foreign firms building factories in U.S. is bad	
	%	%	%	%	%	%	
Republican	29	44	54	31	75	28	
Independent	28	42	49	29	67	23	
Democrat	26	49	50	33	66	20	
Rep-Dem diff	+3	-5	+4	-2	+9	+8	

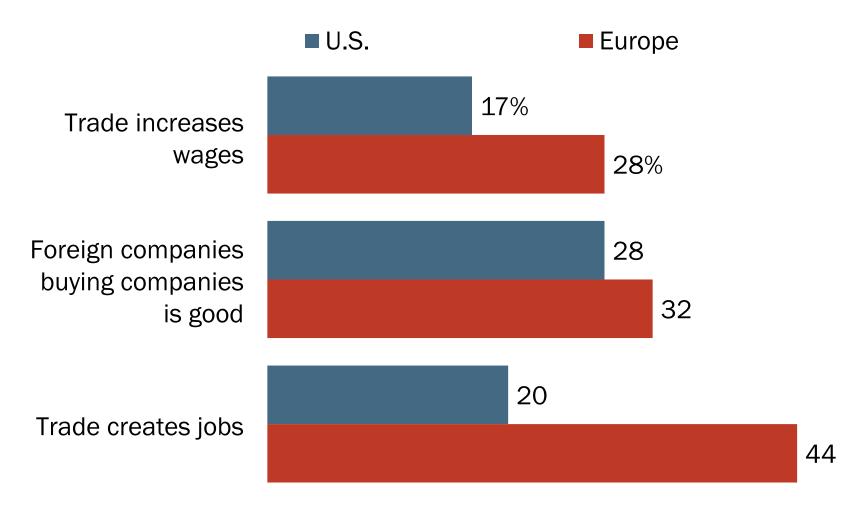
Source: Spring 2014 Global Attitudes survey, April 22 – May 11, 2014.

GENERAL EUROPEAN VIEWS ON TRADE

Most Europeans Overwhelmingly Believe Trade Is Good for Their Country



Neither Europeans Nor Americans Sure of Trade's Benefits



Note: Europe median base on France, Germany, Greece, Italy, Poland, Spain and UK. Source: Spring 2014 Global Attitudes survey, March 17 – May 11, 2014.

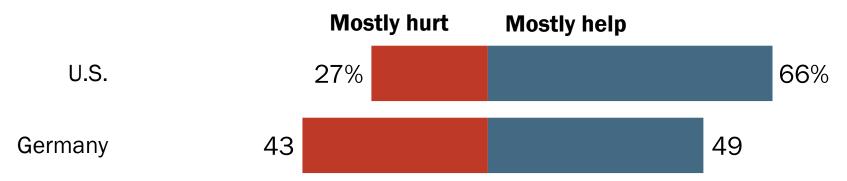
Europeans, Especially Italians, Wary of TTIP Benefits, Americans Aren't Much Better

	Trade is good	Trade increases wages %	Trade creates jobs %	Trade lowers prices %	Foreign companies buying companies is good %	Foreign companies building factories is good %
Spain	91	28	56	22	43	85
Germany	90	28	43	26	19	66
UK	88	34	50	24	39	82
Greece	79	21	44	35	31	67
Poland	78	38	51	26	40	75
France	73	14	24	28	32	75
U.S.	68	17	20	35	28	75
Italy	59	7	13	22	23	61

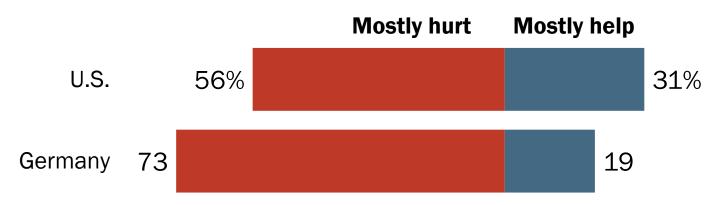
Source: Spring 2014 Global Attitudes survey, March 17 – May 11, 2014.

Notably, Both Americans and Germans Support Foreigners Building, but Not Buying

European/American companies ___ the economy when building factories in U.S./Germany



European/American companies __ the economy when buying American/German companies



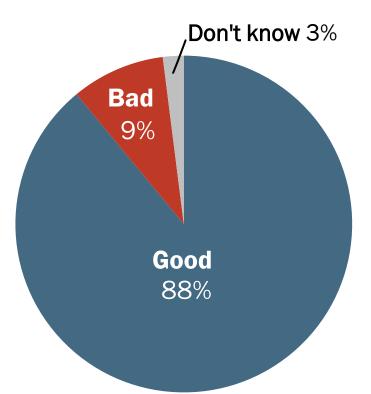
Note: U.S. results based on half sample asked about European companies.

IMPLICATIONS FOR TTIP AS SEEN THROUGH GERMAN AND AMERICAN EYES

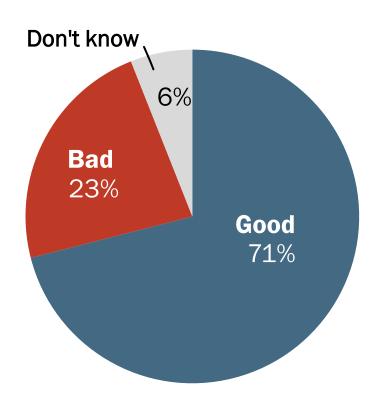
Germans and Americans Both Support Trade in Principle

Trade between __ and other countries is ...





United States



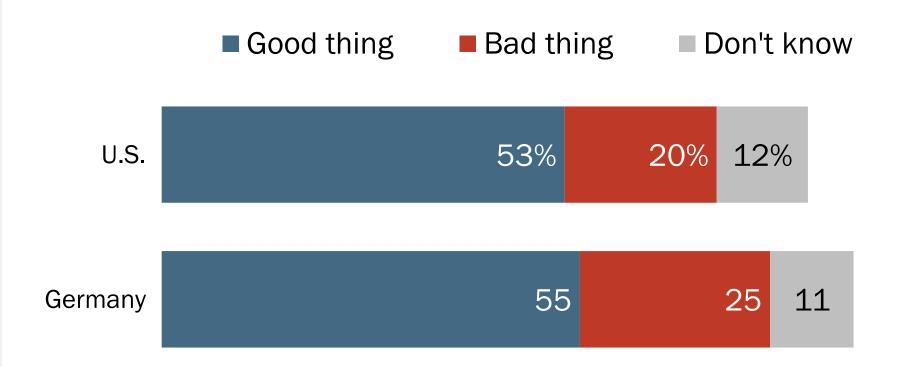
But Germans Back Trade More Intensely than Americans

Growing international trade is **very** good

	Germany %	U.S. %	Diff.
Total	34	[%] 26	+8
Men	48	32	+16
Women	22	20	+2
18-29	31	30	+1
30-49	38	27	+11
50+	33	23	+10
No college	32	22	+10
College degree	51	36	+15
Low income	26	22	+4
Middle income	31	22	+9
High income	46	35	+11

Both Americans, Germans Backed TTIP in 2014

TTIP will be ___ for country



Note: 14% of Americans and 8% of Germans "Haven't heard enough" about the TTIP, 2% of Americans and 1% of Germans say neither.

Young Americans More Likely to View TTIP as a Good Thing, Low Income Germans and Non-Centrist Parties Less Likely

TTIP is a good thing for country

	Americans		Germans %
Total	53	Total	55
Men	56	Men	57
Women	49	Women	53
18-29	67	18-29	60
30-49	55	30-49	53
50+	45	50+	55
No college	52	No college	54
College degree	54	College degree	60
Low income	55	Low income	<mark>49</mark>
Middle income	52	Middle income	57
High income	58	High income	66
Republican	44	CDU/CSU/FDP	68
Democrat	<mark>60</mark>	SPD	66
Independent/Other/None	53	Other/None	42
Source: 2014 ILS - Germany Trade surve	ev		

More Opposition Than Support for TTIP Goals in Both U.S. and Germany, But Americans Back Similar Standards

	Support %	Oppose %
Germans	,,	70
Making European and American standards as similar as possible Removing all restrictions on investment	45	51
between U.S. and EU	41	53
Removing all duties that increase the price of goods imported from U.S.	38	57
Americans		
Making European and American standards as similar as possible Removing all restrictions on investment	76	18
between U.S. and EU	39	49
Removing all duties that increase the price of goods imported from EU	41	49
Source: 2014 U.S Germany Trade survey.		

Significant Transatlantic Differences over Standards

Trust American/European standards for ___

	U.	.S.	Gern	nany
	European standards %	American standards %	European standards %	American standards %
Auto safety	33	55	91	4
Data privacy	29	49	85	3
Environmental safety	27	60	96	2
Food safety	22	67	94	2

Younger Americans: Higher Backing for TTIP, Support for European Standards

	18-29	30-49	50+	Youngest-oldest gap
Good thing for country	%	%	%	
Transatlantic Trade and Investment Partnership	67	55	45	+22
Support for				
Removing investment restrictions	49	40	35	+14
Removing duties on imports	45	48	35	+10
Making product standards as similar as possible	81	80	71	+10
Trust European				
Environmental safety standards	48	28	17	+31
Food safety standards	36	24	13	+23
Data privacy standards	42	27	24	+18
Auto safety standards	40	40	26	+14

Americans, But Not Germans See China as a Major TTIP Rationale

Most important reason TTIP is good for country*

	Germans %	Americans %
Will help country be more competitive with China	32	43
Will help economy	34	32
Will strengthen ties between U.S. and EU	30	22

Note: *Based on 53% of Americans and 55% of Germans who said TTIP will be a good thing for country. Source: 2014 U.S. – Germany Trade survey.

PewResearchCenter

All Pew Research Center reports and data are available online at

www.pewresearch.org